


FOR LEASE

Kelesis Eden

2880-2882 Meade Ave. / LAS VEGAS, NV 89102



Property Highlights

- I-15 Frontage
- Central Submarket
- Just South of Palace Station on Rancho
- · Short Term Lease Available



Leo Biedermann +1 702 688 6943 lbiedermann@comre.com 3773 Howard Hughes Pkwy., Suite 100 S

Las Vegas, NV 89169

+1 702 796 7900 Main Fax +1 702 796 7920

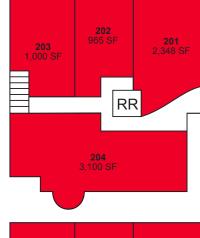
comre.com

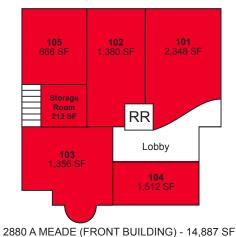


FOR LEASE

Kelesis Eden

2880-2882 Meade Ave. / LAS VEGAS, NV 89102





— NOT AVAILABLE —



2880 B MEADE - 24,962 SF

	101 6,670 SF				
	VACANT		102 2,219 VACA	SF	
1ST &	2ND FLOOR				
2882 MEADE (BACK BUILDING) - 8,889 SF					

- Rate
0 \$0.99 sf/m
9 \$0.99 sf/m
7 \$0.99 sf/m

^{*}Consists of first and second floor

Leo Biedermann +1 702 688 6943 lbiedermann@comre.com 3773 Howard Hughes Pkwy., Suite 100 S

Las Vegas, NV 89169

+1 702 796 7900 Main Fax +1 702 796 7920